Human VSIG3/IGSF11 Protein

Cat. No. ISF-HM111



Recombinant Human VSIG3/IGSF11 Protein is expressed from HEK293 with His tag at the C-Terminus.
It contains Leu23-Gly241.
Q5DX21-1
The protein has a predicted MW of 24.31 kDa. Due to glycosylation, the protein migrates to 35-40 kDa based on Bis-Tris PAGE result.
Less than 1EU per μg by the LAL method.
> 95% as determined by Bis-Tris PAGE
> 95% as determined by HPLC

Formulation and Storage


Formulation	Lyophilized from 0.22µm filtered solution in PBS (pH 7.4). Normally 8% trehalose is added as protectant before lyophilization.
Reconstitution	Centrifuge the tube before opening. Reconstituting to a concentration more than 100 µg/ml is recommended. Dissolve the lyophilized protein in distilled water.
Storage	-20 to -80°C for 12 months as supplied from date of receipt80°C for 3 months after reconstitution.Recommend to aliquot the protein into smaller quantities for optimal storage. Please minimize freeze-thaw cycles.

Background

Immunoglobulin superfamily member 11 (IgSF11), a homophilic adhesion molecule that preferentially expressed in the brain, is a dual-binding partner of the postsynaptic scaffolding protein PSD-95 and AMPA glutamate receptors (AMPARs).

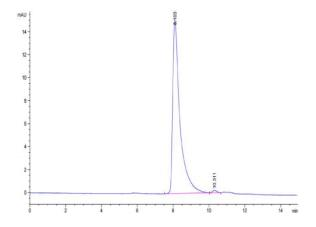
Assay Data

Bis-Tris PAGE



Human VSIG3 on Bis-Tris PAGE under reduced condition. The purity is greater than 95%.

SEC-HPLC



The purity of Human VSIG3 is greater than 95% as determined by SEC-HPLC.

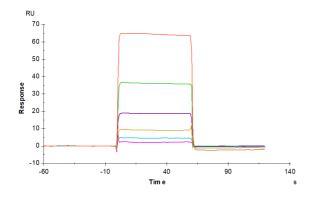
Human VSIG3/IGSF11 Protein

Cat. No. ISF-HM111



Assay Data

SPR Data



Human B7-H5, hFc Tag captured on CM5 Chip via Protein A can bind Human VSIG3, His Tag with an affinity constant of 14.44 μ M as determined in SPR assay (Biacore T200).